

ADRA New Zealand

Auckland 1345


PO Box 24-111, Royal Oak



THIS YEAR...

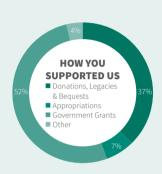














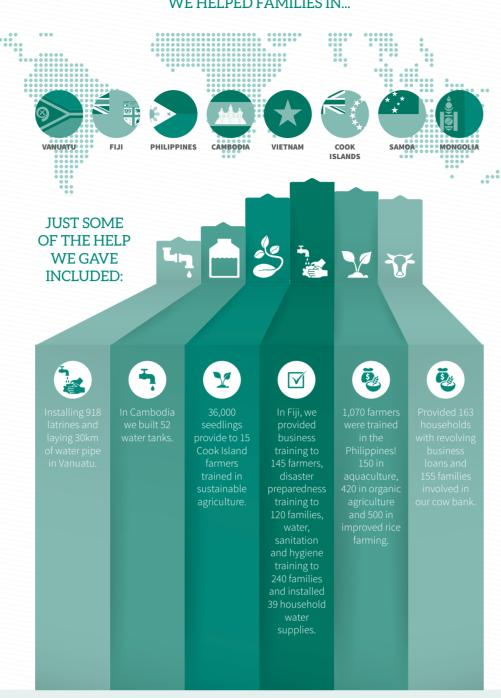



2,654

10

OVERSEAS

WE HELPED FAMILIES IN..





FROM THE C.E.O.

The last financial year has been an exciting journey for the team here at ADRA New Zealand.

Thanks to the growing support of our donors private income increased 31% on the last financial year and with confidence in our strategic direction we've welcomed new staff into our national, international and marketing departments. Plus, in the last financial year we've kicked off 14 new projects across New Zealand through the Church Partnership Programme.



This report is an attempt to give you a snapshot of the impact we've had. But I cannot emphasize this enough—we have not done it alone. It is only by working together—with supporters and donors, volunteers and international partners—that amazing things continue to happen.

Amongst all of this dynamic growth a few things remain consistent:

- We believe God created all people in his image to do amazing things. That's why I and the team are committed to what we do.
- We exist to help families thrive. Why? Because we believe families are the core unit that deliver real and lasting change in communities both
- We're focused on driving change through strong partnerships. Our work will only grow if we continue to work strategically with our international partners; engage more church groups to assist families in their communities through our national program; and, create stronger ties between our supporters and the impact of their support.

Looking back at the impact ADRA New Zealand has made over the past twelve months reminds me of one very important lesson—when people work together for good, amazing things happen.

From the communities in which we work, to the collaborative way in which our team works we really are stronger, together.

WHEN DISASTER STRUCK

WE RESPONDED WITHIN HOURS!

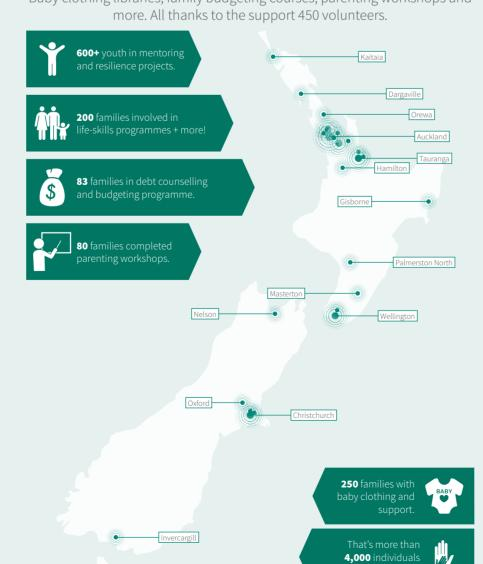


CYCLONE Pam Vanuatu	10,589 people	by distributing 59 tonnes of food
Plus 400 water, sanitation and hygiene kits,	400 shelter kits,	



IN NEW ZEALAND,

35 church groups are running ADRA projects including Youth Mentoring, Baby clothing libraries, family budgeting courses, parenting workshops and





Mansfield QLD 4122 Tel +61 (0)2 98473250

Fax +61 (0)2 94890943 www.gcasconnect.org

The accompanying summary financial statements, which comprise the balance sheets as at 30 June 2015 and 2014 and the summary income statements for the years then ended, are derived from the audited financial statements of **Adventist Development and Relief Agency** ("the Organisation") for the years ended 30 June 2015 and 2014. We expressed qualified audit opinions on those financial statements in our reports dated 16 November 2015 and 25 November 2014.

The summary financial statements do not contain all the disclosures required by New Zealand Accounting Standards generally accepted by the Seventh-day Adventist denomination. Reading the summary financial statements, therefore, is not a substitute for reading the audited financial statements of the Organisation.

Responsibility of the Board of Management for the Summary Audited Financial Statements

Report of the Internal Auditor on the Summary Financial Statements

To the Board of Management Adventist Development and Relief Agency Auckland, New Zealand

The Board of Management is responsible for the preparation of a summary of the audited financial statements in accordance with New Zealand Accounting Standards generally accepted by the Seventh-day Adventist

Auditor's Responsibility

Our responsibility is to express an opinion on the summary financial statements based on our procedures, which were conducted in accordance with International Standard on Auditing (NZ) 810 "Engagements to Report on Summary Financial Statements."

In our opinion, the summary financial statements derived from the audited financial statements of Adventist Development and Relief Agency for the years ended 30 June 2015 and 2014 are consistent, in all material respects, with those financial statements, on the bases described in Note 2. However, the summary financial statements are qualified to the equivalent extent as the audited financial statements of the Organisation for the years ended 30 June 2015 and 2014.

The qualification of the audited financial statements is described in our qualified audit opinions in our reports dated 16 November 2015 and 25 November 2014. Our qualified audit opinions are based on the fact that it is not practicable for the Organisation to maintain an effective system of internal control over the collection of donations and other fund raising activities until their initial entry into the accounting records of the

Accordingly, our audit of donations and other fund raising activities and donations was limited to amounts recorded. Our qualified audit opinions state that, except for the possible effects of the matters described in the Basis for Qualified Opinion paragraphs, the financial statements present fairly, in all material respects, the financial position of the Organisation as at 30 June 2015 and 2014, and the results of its operations and its cash flows for the years then ended in conformity with New Zealand accounting standards generally accepted

General Conference accepting Service . Brisbane, 16 November 2015

INCOME STATEMENT For the Year Ended 30 June 2015 BALANCE SHEET As At 30 June 2015

ASSETS

Current Liabilities

TOTAL LIABILITIES

NET ASSETS

OTAL EQUITY

EQUITY

rade and othe

2015

1,470,691

258,016 13,690

1,742,397

107,394

107,394

335,644

42,234

487,158

865.036

12,105

12,105

972,651

337,659

634,992

972,651

1,849,791

	2015	2014
	\$	\$
Charity run	72,133	110,208
New Start garden		1,731
Investment income	736	
Other income	131,344	183,219
Donations, legacies and bequests	1,249,268	948,142
Appropriations	235,035	252,177
Government grants	1,802,887	4,303,677
Total income	3,491,403	5,799,755
Administrative expenses	(846,335)	(710,507)
Marketing costs	(68,824)	(38,402)
International projects	(2,044,072)	(4,643,990)
National projects	(203,060)	(122,870)
Charity run costs	(54,786)	(43,495)
New Start garden costs		(47,157)
Finance costs	(30)	
Other expenses	(36,268)	(57,948)
Total expense	(3,253,375)	(5,664,369)
Surplus before income tax	238,028	135,386
Income tax expense	-	-
Net surplus for the year	238,028	135,386
Other comprehensive income		-
Total comprehensive income for the year	238,028	135,386

 $ADRA\ New\ Zealand\ is\ committed\ to\ adhering\ to\ the\ Council\ for\ International\ Development\ Code\ of\ Conduct.$ For queries regarding the code or to lodge a complaint please contact the Complaints Officer on $0800\,499\,911$ or